

Vista Threshold End





Compliance to standards	ICAO: International Civil Aviation Organization, Aerodromes, IEC TS 61827: Electrical installations for lighting and beaconing of ae Characteristics of inset and elevated luminaires used and heliports	rodromes.
Application	The VISTA design has been done in such way as to provide maximum safety. It is a reliable and flexible product, being easy to fit into any kind of infrastructure.	
Features	Designed and built with simplicity and ease of maintenance in mind. High power LED technology Lightweight, low-energy and environment friendly lighting fitting. Extensive use of aluminium alloys reduces fitting weight and eases handling in the field.	
Product Code	AL - 156 - 04 - GR/RE Series Indicator (Airfield Lighting) Product Indicator LEDs Number LEDs Light Colour (green/red)	AL 156 04 GR/RE



Housing - Powder coated aluminium RAL 1004 (aviation yellow)

Dispenser - clear polycarbonate

Cable gland - nickel plated brass

Fasteners - stainless steel

Light fixtures are provided with anti condensation valve.

Environment

Description

Temperature range: -55° to $+55^{\circ}$

Degree of protection: IP X8
Ka tested: Salt mist

Mounted on Φ260mm Base with Frangible Coupling

Mounting





Power consumption: Low intensity- 5W

Medium intensity- 5W

Power supply: 90-230V, 50/60HZ - non dimmable

1.4A DC- dimmable: 100%, 30%, 10%

Electrical Connections

Electrical Characteristics

Types of power supply:

230V AC directly from mains power supply

Live (brown)

Neutral (blue)

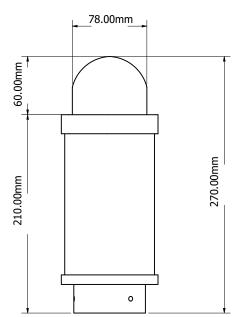
Ground (green/yellow)

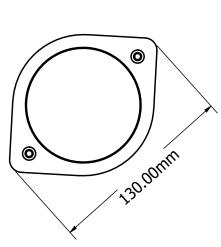
1.4A DC power supply from controller with 2 core cable

V+ (red mark)

V- (blue mark)

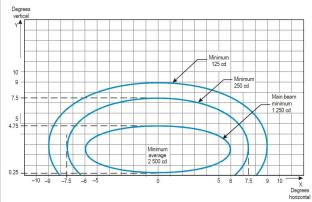
Mechanical Characteristics





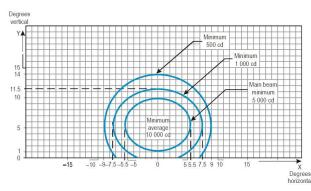


Photometric Characteristics



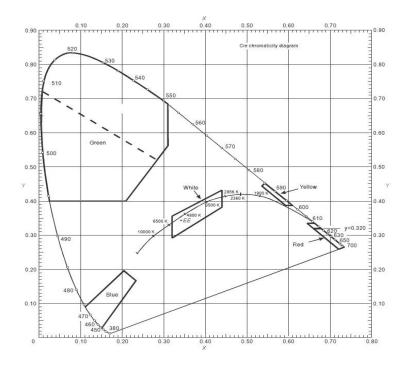
ICAO requirements Annex 14 Vol.1 Fig. A2-8. RED

Low intensity: 10% Average main beam 250cd Medium intensity: 30% Average main beam 750cd



ICAO requirements Annex 14 Vol.1 Fig. A2-3. GREEN

Low intensity: 10%
Average main beam 1000cd
Medium intensity: 30%
Average main beam 3000cd



The measured trichroamtic coordinates correspond to colour range requirements in:

ICAO Annex 14 - Aerodromes Vol.1, ig, A1-1b. Colours for aeronautical ground lights



To order accessories please call our customer support.

Accessory

#	NAME - SERIES	PRODUCT CODE	IMAGE
1	Φ32 mm Coupling Tube	AL-100-AX	
2	Frangible Coupling	AL-101-AX	
3	Φ260mm Base Plate	AL-102-AX	
4	Mounting Flange	AL-103-AX	
5	ElectroMax Standard Φ160mm Shallow Base	AL-104-AX	
6	Adapter Ring for 8" Shallow Base	AL-105-AX	
7	Φ160mm Surface Mounted Base	AL-106-AX	
8	IP68 Electrical Junction Box	AL-107-AX	
9	Φ160mm Shallow Base Installation Jig	AL-108-AX	
10	Cable with connector KDC501 EFLA	AL-122-AX	



Airfield Lighting Systems UK Ltd

Aviation House, Russell Gardens, Wickford, Essex, SS11 8BF, UK www.airfieldlightingsystems.co.uk sales@alsukltd.co.uk
Phone +44 (0)1702 547562