


# Heliport Surface Mounted Floodlight

Airfield Lighting Systems LED Heliport surface mounted floodlight for Touch down and lift-off area as identified by ICAO and FAA.

The surface mounted floodlight is one of the components of the Touchdown and Lift-off area lighting system. At elevated heliports and helidecks, surface texture cues within the TLOF are essential for helicopter positioning during the final approach and landing. Such cues can be provided using floodlights in addition to perimeter lights.



# Compliance



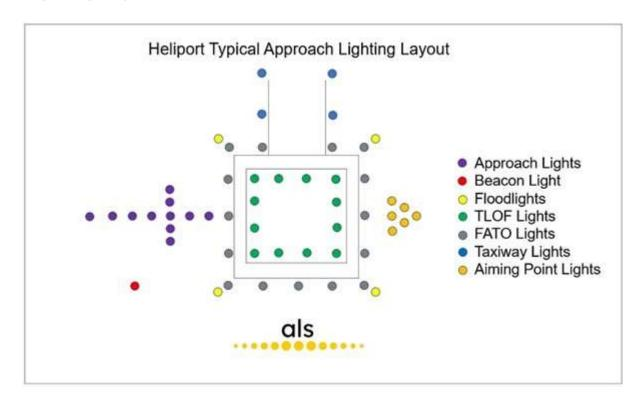
- ICAO Annex 14 Vol 2. Heliports
- ICAO Annex 14 Vol 1. Aerodrome design and operation
- IEC TS 61827 electrical installations for lighting and beaconing of aerodromes



#### **Features**

- Efficacy 20W 145 lm/w 2320 lumens
- Efficacy 60W 116 lm/w 6658 lumens
- Cool White colour LED chips
- Beam Angle 23 degrees
- Protection Degree: IP66 certified
- Expected Life of LEDs:> 100.000h. Will not require any replacement for the whole life of the product
- CE certified
- Compact and low protrusion
- Optimized for integration in elevated Helipads
- Corrosion resistant anodized Aluminium-housing
- NVG Option available
- Ka Tested Salt Mist in accordance with IEC 60068-2-11 and IEC 60068-2-

## **Lighting Layout**





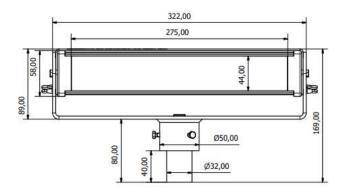
#### **Characteristics**

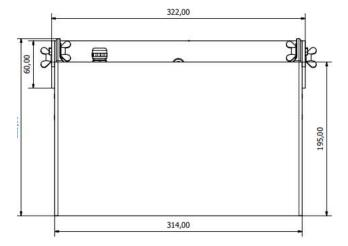
- Power consumption: 20W or 60W
- Power supply 90-230V, 50/60Hz non dimmable
- Housing powder-coated aluminium, RAL 1004 (aviation yellow)
- Anti-glare visor powder-coated aluminium, RAL 1004 (aviation yellow)
- Diffuser 3mm clear polycarbonate
- Cable gland nickel-plated brass
- Fastening system powder-coated aluminium, RAL 1004 (aviation yellow)
- Fasteners stainless steel
- Light fixtures are provided with anti-condensation valve
- Light fixtures are UV protected

#### **Dimensions**

Type	Lumens	Length	Width	Height	Weight
20W	2320 lumens	322	225	169mm	2.2Kg
60W	6658 lumens	352	260	245mm	4.25Kg

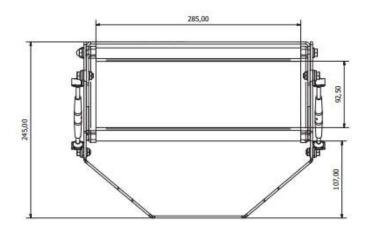
#### **Line Drawing 20W**

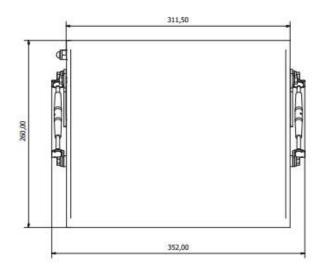






# **Line Drawing 60W**





### **Accessories**

Description	Code	lmage
Ф32mm Coupling Tube *Not suitable for 60W	AL0100-AX	



Frangible Coupling *Not suitable for 60W	AL-101-AX	
Ф260mm Base Plate *Not suitable for 60W	AL-102-AX	
Mounting flange *Not suitable for 60W	AL103-AX	
Standard Φ160mm Shallow Base	AL-104-AX	
Adapter Ring for 8" Shallow Base	AL-105-AX	
Ф160mm Surface Mounted Base	AL-106-AX	



IP68 Electrical Junction Box	Al-107-AX	
Φ160mm Shallow Base Installation Jig	AL-108-AX	